#### **IARJSET**

#### International Advanced Research Journal in Science, Engineering and Technology

National Conference on Emerging trends in Electronics & Telecommunication Engineering (NCETETE 2017)



AGTI's Dr. Daulatrao Aher College Engineering, Vidyanagar Extension, Karad

Vol. 4, Special Issue 2, January 2017

# Design & Development of Heart Beat Rate Measuring Device using Finger Tip

Sumita Mulik<sup>1</sup>, N.S. Ukirade<sup>2</sup>

Student, Department of E&TC Engineering, DACOE, Karad, India 1 Assistant Professor, Department of E&TC Engineering, DACOE, Karad, India<sup>2</sup>

Abstract: The design and development of microcontroller based heart beat rate, blood pressure, body temperature measurement using fingertip, monitoring them all at once is a costly process. In this paper, a low cost and portable method is proposed and implemented to measure heartbeat, blood pressure and temperature from human body using the microcontroller device with LCD output. Heart rate of the subject is measured from the finger using infrared sensors. Blood pressure using wrist band and temperature by temperature sensor. The heart rate is a parameter most significance to medicine, physics and many other fields. The heart rate is closely related to the function and status of the human heart. More than two million people are at high risk of having heart attack. It would be helpful if there was a way for these people to monitor their heart. So, we have a problem. That is the way our project focuses on how we can utilize this problem and find a solution. The heart rate of a person is different depends on the age. The most heart rate measuring tools and environments are expensive and do not follow ergonomics. Here heart is measured by employing the pulse method i.e. blood flow in to the finger. Heart rate for healthy person is around 72 beats per minute, babies have a around 120 bpm, older children have heart rate at around 90 bpm.

**Keywords:** fingertip sensors, microcontroller, LCD, power supply, Keil uVision.

#### I. INTRODUCTION

The heart rate monitor is personal monitoring device that human body using the microcontroller device with LCD allows subject to measure their heart rate in real output. time. Heart rate measurement is one of the most important parameters of human cardiovascular system. This project explains how a single chip microcontrollercan be used to analyse heart rate bit signals in real time. A compact sensor is used to monitor the heart beat in analog form. Temperature sensors and heart beat sensors is connected monitor the patient condition. To check the condition of the patient we required thermometer.

The Hardware and software design are oriented towards a single-chip microcontroller-based system. The specialist at a distance can monitor the patient condition so that we can savethe life. This system is to be available at reasonable prices. The heart rate of a person is different depends on the age. The most heart rate measuring tools and environments are expensive and do not follow ergonomics.

#### II. BLOCK DIAGRAM

The heart rate monitoring system includes the following blocks as shown in figure1. The Hardware and software design are oriented towards a single-chip microcontrollerbased system. The design and development of microcontroller based heart beat rate, blood pressure, body temperature measurement using fingertip, monitoring them all at once is a costly process. In this paper, a low cost and portable method is proposed and implemented to measure heartbeat, blood pressure and temperature from

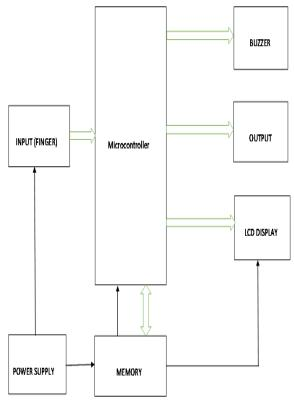


Fig1.Block diagram of system

#### **IARJSET**

#### International Advanced Research Journal in Science, Engineering and Technology

National Conference on Emerging trends in Electronics & Telecommunication Engineering (NCETETE 2017)



#### AGTI's Dr. Daulatrao Aher College Engineering, Vidyanagar Extension, Karad

Vol. 4, Special Issue 2, January 2017

#### III.CIRCUIT DIAGRAM

supply, memory, buzzer, LCD display .There are mainly two parts of the

The proposed circuit diagram of heart rate monitoring system is given below. It includes transmitter as well as receiver section as shown in figure 2.

#### IV. HARDWARE REQUIRED

- Microcontroller AT89C51
- LCD
- Power supply
- Sensors
- Buzzer

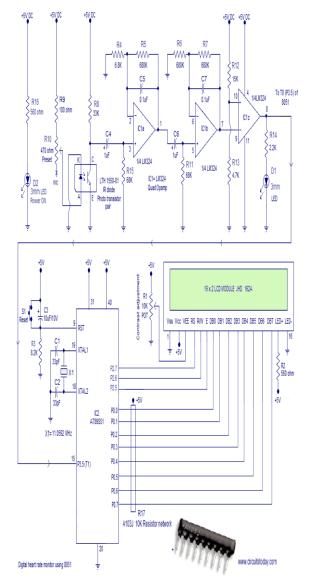
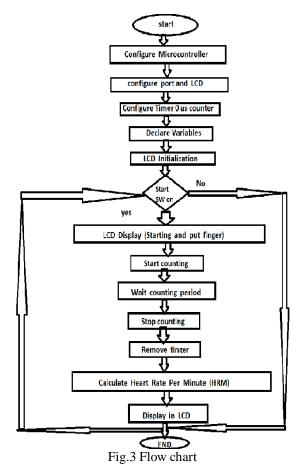


Fig2. Circuit Diagram of system

### III. PROPOSED SYSTEM

Figure 1shows the block diagram of heartbeat measurement device. It consists of microcontroller, power The keil C 51 C Compiler for the 8051



System one is transmitter and the other one is the receiver. In the transmitter, we have heart beat sensor, blood pressure sensor and the temperature sensors. The LED emits infrared light into the finger. The photo-transistor detects this light beam and measures the change of blood volume through the finger artery. This signal, which is in the form of pulses is then amplified and filtered and is fed to a low-cost microcontroller for analysis and display. The microcontroller counts the number of pulses over a fixed time interval and thus obtains the heart rate of the subject. The calculated heart rate is displayed on an LCD as beats per minute. We used LM 35 temperature sensor for measure body temperature, which is placed in contact with human body. Microcontroller measure the temperature value form LM 35& transalate into degrees fahernheit & Celsius& output is display on LCD. Blood pressure is used to measure force of the blood. For healthy person range between 110/70 &120/80, at that time force of blood as the heart relaxes. The force of the blood is greater than 120/80, this may indicate hypertension.

#### IV.SYSTEM SOFTWARE

Keil compiler:

#### **IARJSET**

# IARJSET

#### International Advanced Research Journal in Science, Engineering and Technology

National Conference on Emerging trends in Electronics & Telecommunication Engineering (NCETETE 2017)



#### AGTI's Dr. Daulatrao Aher College Engineering, Vidyanagar Extension, Karad

Vol. 4, Special Issue 2, January 2017

Microcontroller is the most popular 8051 C Compiler in the world.

Features-

Interrupt functions may be written in C Full use of the 8051 register banks. Complete symbol and type information for source-Level debugging.

## • Proteus:

Proteus is a software for microprocessor simulation, schematic capture and printed circuit board(PCB) design. It is developed by labcenter Electonics.

#### VII. ADVANTAGES

- 1. Bridging the gap between the doctor and patients.
- 2. Best to be used on rural areas.
- 3. Compare with compact sensor it gives better performance.
- 4. Easy to operate.
- It is a multipurpose so that overall condition is easily me assured.

#### VII. APPLICATIONS

- 1. Clinics, hospitals, Intensive care units.
- 2. Providing remote treatment in rural areas.
- 3. Trauma centers.
- Organization where work environment involves high risk of heart attack.

#### VIII. CONCLUSION

The design & development of Heart RateMeasuring device is presented that measures the heart rateefficiently in a short time and without using time consuming and expensive clinical pulse detection system.

#### **REFERENCES**

- [1] Bandana Mallick, Ajit Kumar Patro, "Heart RateMonitoring system using fingertip through arduino& processing software", International Journal ofScience, Engineering & Technology Research (IJSETR), Volume 5, Issue 1, January 2016.
- [2] Mamun, A.L, Ahemad.N, Alqahani.M, Alwijiri.O,Sundaraj.K. "A Microcontroller based automatic Heart Rate counting system from fingertip", Vol.62 No.3 30<sup>th</sup>April 2014.
- [3] R.Sunitha1M.Sc,MTech, K.Prathyusha2," Micro controller based Heartbeat, blood pressure and body temperature monitoring and alerting system using GSM modem", IOSR Journal of Electronics and Communication Engineering (IOSR-JECE) e-ISSN: 2278-2834,p- ISSN: 2278-8735.Volume 9, Issue 6, Ver. III (Nov - Dec. 2014)
- [4] Sharief, F. Babiker, Liena Elrayah Abdel-Khair, Samah. M. Elbasheer, "Microcontroller Based HeartRate Monitor using Fingertip Sensors", Department Of Electrical & Electronic Engineering, Faculty of Engineering, University of Khartoum, U of KEJ Vol. 1 Issue 2 pp. 47-51 (October 2011).
- [5] D.Ibrahim and K. Buruncuk, "Heart RateMeasurement from the Finger Using a Low -Cost Microcontroller," Near East University, Faculty Of Engineering, TRN, 2005.
- [6] Wikipedia-http://en.wikipedia.org/wiki/Main-Page.

- [7] Pulsar heart rate monitors, web site: http://www.Hearratemonitor.co.uk
- [8] Cozy Communications web site: http://Cosycommunications.com